

PRODUCT SPECIFICATION

Series RV4 Military

Precision series RV4 potentiometers are suitable for both military and commercial applications.

RoHS and REACH Complaint and contain no Conflict minerals.

These Products meet Military Specifications, Custom made parts available on request.





Electrical Specification

Resistance tolerance: ±10% or ±20%

Power rating: 2 watts at 70°C derated to 0 watts at 120°C

Insulation resistance:

dry: 10K Meg Ω

wet: 100K $Meg\Omega$

Dielectric strength: 900 V RMS at sea level

Operating voltage: 500 V, subject to power rating

Electrical Rotation: 285°

Table RV41

Designation	Flat Bushing N&S	Slotted Bushing N&S	Slotted Bushing L&T
А			0.625
В		0.5	
D	0.875	0.875	0.875
G		1.25	
J		2	
К		2.5	

Mechanical Specification

Mechanical rotation: 314° with Switch 333°

Operating torque: 1 oz/in to 6 oz/in

Rotational life: 25,000 cycles

Stop Torque: Max 8lb-in

Locking Nut Torque: Max 10 lb-in

Enviromental Specification

Operating temperature: -65°C to +125°C

Resistance to soldering heat: 350°C for 5 seconds

Humidity range: per MIL-R-94 Vibration range: per MIL-R-94 Shock resistance: per MIL-R-94 Load life: 1000 hours at 70°C

Features



hot molded carbon element



gold-plated terminals



stainless-steel shaft and housing



quality meeting or exceeding MIL-R-94 - QPL listed



PRODUCT DRAWINGS

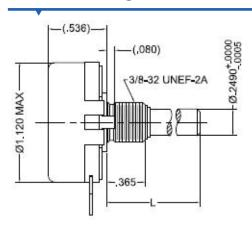
Mil Style RV4

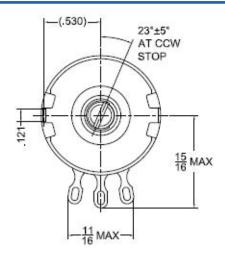
Precision series RV4 potentiometers are suitable for both military and commercial applications.

RoHS and REACH Complaint and contain no Conflict minerals.

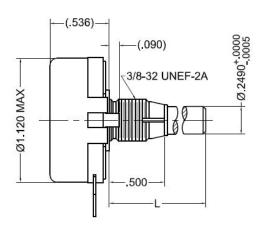
These Products meet Military Specifications, Custom made parts available on request.

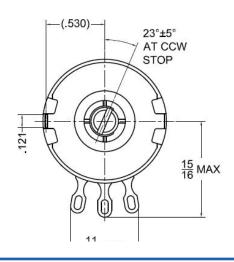
Standard Bushing



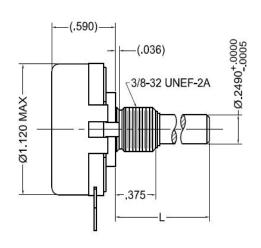


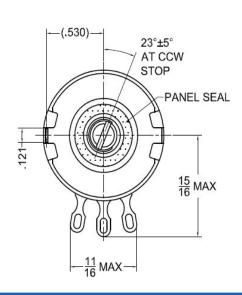
Locking Bushing





Water Seal







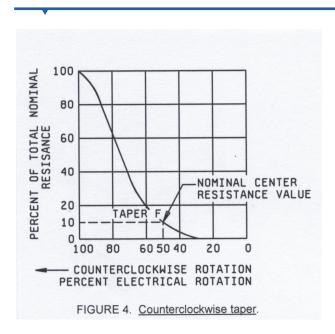
ORDERING INFO

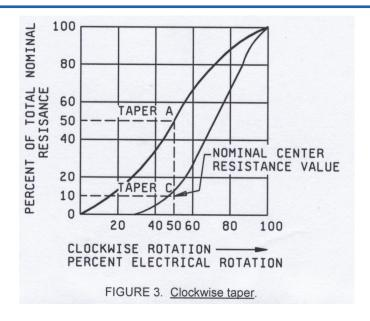
Mil Style RV4

Precision series RV4 potentiometers are suitable for both military and commercial applications. RoHS and REACH Complaint and contain no Conflict minerals.

These Products meet Military Specifications, Custom made parts available on request.

Percent Of Total Nominal Resistance





Ordering Information - Military Part Numbers

V							
Style	Bushing	Switch	Temperature and moisture characteristics	Shaft Style	Shaft Length	Resitance Value	Taper and tolerance
RV4 = MIL style RV4	N = standard	A = without switch	Y = as per MIL-R-94	S = slotted	B = 1/2"	total resistance	A = linear 10%
	L = locking	B = SPST switch		F = flatted	A = 5/8" D = 7/8"	value in Ω: first two digits	B = linear 20%
	S = panel & shaft seal				G = 1 1/4"	significant,	C = logarithmic 10%
	panera share sear				J = 2" K = 2 1/2"	third digit = number of zeroes	D = logarithmic 20%
					RV41 for	Se RV resistance	E = reverse
					possibilities	available	logarithmic 10%
							F = reverse
Example: RV4NAYSB000A							

RV4 Resistance Available in Ohms

50	1500	25 000	500 000
100	2000	35 000	750 000
150	2500	50 000	1 000 000
200	3500	75 000	1 500 000
250	5000	100 000	2 000 000
350	7500	150 000	2 500 000
500	10 000	200 000	3 500 000
750	15 000	250 000	5 000 000
1000	20 000	350 000	